

Gebeso | creating amazing spaces

SEATING






Welcome. Interstuhl!

Gebesa is thrilled to partner with Interstuhl, a leading chair manufacturer, to bring an exciting, expanded range of seating options to our lineup! Through this strategic alliance, we're offering more dynamic chair designs, vibrant colors, and premium finishes, giving you even more ways to elevate your workspace with style and comfort.





Gebeso CREATING AMAZING SPACES





One collection. Every option.

A cohesive and contemporary colour concept. An adjustable armrest designed for optimum ergonomics. Built to last and manufactured in Germany, with efficient use of resources. EVERY from Interstuhl is the perfect collection for sustainable future planning at any desk.






Autolift Mechanism EVERY-177E2 OD: 23" OW: 27" OH: 44" SH: 16-20"





Stool EVERY-197E1 OD: 21" OW: 27" OH: 60" SH: 25-36"

Tech specs:





4D T-armrests:

Height, width and depth adjustable, rotatable, soft surface.



Plastic parts: Available in black or white. The color can be the same, or different in each part.



Lumbar support: Both height and depth adjustable.



Autolift mechanism: Automatically regulates the tension to support people between 100lbs and 265lbs.



Flextech mechanism: Allows the chair to me

Allows the chair to move 360° while people are sitting making it much healthier.



Casters:Soft casters for hard floors.Hard casters for soft floors.

Certifications:



Finishes:

All Every^{IS1} chairs are available in Era and Manhattan fabrics.



BUDDY^{IS3}

Gebeso X interstuhl

The BUDDY collection is based on an intelligent overarching concept that creates diversity within a visually harmonious whole. Irrespective of the swivel chairs and other furniture already present, the BUDDY fits in almost anywhere as required for the environment. This makes the collection an ideal choice when you need seating for different visitor and conference situations.



Arms available only in black color.



Available Fabric Colors: (Top.-Manhattan Collection. Bottom.-Era Collection.)



Available Mesh Colors:

Traffic	May	Flame	Beige	Black	White
Orange	Green	Red	Grey		
Anthracite	Cobalt Blue	Pastel Blue			
	Diac	Diac			

Certifications:











Tech specs:

- Plastic parts: Colour maintained throughout, black.
- Mesh covered backrest. •
- Seat upholstery: 55 mm foam. ٠ Upholstery is unglued, breathable.
- Seat height adjustment infinitely variable (Conference chair only).
- Option with loop arms or armless. •
- Standards: EN 16139 for visitor chairs. • GS-Symbol for tested safety and tested for contaminants.
- All materials are segregated and recyclable.

HUB LOUNGE SOFA



Available Fabric Colors: (Era Collection)



Leg Accent available in same seat and backrest upholstery color or black.



HUB 3	HUB 2	HUB 1
HUB-HU312	HUB-HU212	HUB-HU132
OD: 28"	OD: 28"	OD: 28"
OW: 79″	OW: 57"	OW: 37 "
OH: 32″	OH: 32"	OH: 32"
SH: 15"	SH: 15"	SH: 15"



Tech specs:

- Seat shell upholstered inside.
- Seat shell covered with black Zaha (techn. fabric) on outside.
- Backrest height: 17".
- Seat upholstered, 74 mm foam, free from CFCs and organochlorides (unmixed foam).
- Frame: aluminium powder-coated in black.
- Hard plastic glides for soft floors.
- All materials are unmixed and recyclable.
- Standards: GS-symbol for tested safety. Tested for absence of harmful substances.

Cushions kit available for lumbar support.









ISO

45001:2018



ISO

14001:2015

Certifications:

DIN EN

9001:2015



Gebeso X interstuhl

An attractive multi-talent

The UP enhances every application scenario as a highly flexible and ergonomic seating solution or standing aid. Depending on your requirements, it provides colour and variety, and integrates itself subtly into its environment.







Tech specs:

- Continuos seat height adjustment via wrist strap per safety gas spring. Rotatable top.
- Soft seat-inlay. Black Era Fabric, anti-slip.
- All materials are pure and recyclable.
- Standards: GS-Symbol for tested safety, tested for contaminants.
- Not suitable for outdoor areas.
- Structure: Polyamide.

DIN EN

ISO

50001:2018

**** EMAS DIN EN

ISO

14001:2015

level

Regulation (EC) No. 1221/2009

Certifications:

DIN EN

ISO

9001:2015

ecovad

Available Colors for Stool:



Available Colors for Stand-Up:





SHUFFLE^{IS1}

Gebeso X interstuhl

Everything is a remix

Every organization has its own style of working and, as a result, very unique requirements for seating. That is why the SHUFFLE universal chair system offers a lot of possible combinations for visitor, bar and lounge areas. SHUFFLE gives you the freedom to live out your own personality.



Available Fabric Colors: (Era Collection)



 Not upholstered SHUFFLE^{SA}, SU271
 Statupholstered SHUFFLE^{SA}, SU271

 OP: 19° OW: 19° OW: 19°
 Seat upholstery SHUFFLE^{SA}, SU272

 OP: 19° OW: 19° OW: 19°
 Statupholstery SHUFFLE^{SA}, SU273

 OP: 19° OW: 19° OW: 19°
 Statupholstery SHUFFLE^{SA}, SU273

 OP: 19° OW: 19°
 OP: 19° OW: 19° OW: 19°

Tech specs:

- Seat and back: Polypropylene shell (available in black/white); Rear side high gloss polish.
- Black Plastic glides for soft floors.
- All materials are pure and recyclable.
- GS-symbol for tested safety, tested for contaminants. BIFMA tested.

Certifications:



SHUFFLE^{IS1}

Gebeso X interstuhl

Everything is a remix

Every organization has its own style of working and, as a result, very unique requirements for seating. That is why the SHUFFLE universal chair system offers a lot of possible combinations for visitor, bar and lounge areas. SHUFFLE gives you the freedom to live out your own personality.



Available Fabric Colors: (Era Collection)



Tech specs:

- Seat and back: Polypropylene shell (available in black/white); Rear side high gloss polish.
- Black Plastic glides for soft floors.
- All materials are pure and recyclable.
- GS-symbol for tested safety, tested for contaminants. BIFMA tested.

Certifications:





LOUNGE CHAIR - WOODEN LEGS


Not upholstered	Seat upholstery	Inner padding
SHUFFLE ^{IS1} - SU361	SHUFFLE ^{IS1} - SU362	SHUFFLE ^{IS1} - SU366
OD: 22"	OD: 22"	OD: 22"
OW: 24"	OW: 24"	OW: 24"
OH: 32″	OH: 32"	OH: 33″
SH: 17"	SH: 18"	SH: 18"

SHUFFLE^{IS1}

Gebeso X interstuhl

Everything is a remix

Every organization has its own style of working and, as a result, very unique requirements for seating. That is why the SHUFFLE universal chair system offers a lot of possible combinations for visitor, bar and lounge areas. SHUFFLE gives you the freedom to live out your own personality.



Available Fabric Colors: (Era Collection)



Tech specs:

- Seat and back: Polypropylene shell (available in black/white); Rear side high gloss polish.
- Black Plastic glides for soft floors.
- All materials are pure and recyclable.
- GS-symbol for tested safety, tested for contaminants. BIFMA tested.

Certifications:





LOUNGE CHAIR - PYRAMID BASE


Not upholstered	Seat upholstery	Inner padding
SHUFFLE ^{IS1} - SU371	SHUFFLE ^{IS1} - SU372	SHUFFLE ^{IS1} - SU376
OD: 22"	OD: 22"	OD: 22"
OW: 24"	OW: 24"	OW: 24"
OH: 32″	OH: 32"	OH: 33"
SH: 17 "	SH: 18"	SH: 18"

FINISHES

Mesh Colors:



Manhattan Fabrics Collection:



Pastel Blue

Era Fabrics Collection:









Gebeso Creating amazing spaces

GOETZ

Where Style Meets Support

Experience the epitome of style and comfort with the Goetz chair collection. Available in Executive, Medium-Back, and Guest versions, each chair boasts a sleek silhouette with premium upholstery and ergonomic design to elevate any workspace. Whether commanding the boardroom or enhancing a meeting area, the Goetz chair provides unmatched support and a refined look that suits every professional setting.







Tech specs:

- Fixed armrest.
- Polished aluminum structure and armrest.
- Brown genuine Italian leather seat and backrest, or black vinyl.
- Cushioning: Laminated 25mm thick foam rubber, low density (37.47 lb/m³).
- Weight capacity: 286lb

Available Colors:







GANT

Work in Style, Lead with Comfort

Redefine your workspace with the Gant chair – where sleek design meets superior comfort. Available in Executive and Medium-Back styles, each chair combines elegant contours with ergonomic features, making it the perfect choice for professionals who value both style and productivity.







Tech specs:

- Backrest: 100% polyester elastic mesh.
- Armrest: Polyurethane, steel plate structure chrome finish.
- Molded plywood seat, 12mm thick.
- Cushioning: High density polyurethane foam (2.3" thick).
- 24" aluminum five star base.
- Casters: Injection-molded nylon.
- Height adjustable and pivot arms.
- Mechanism: Knee-tilt.
- Weight capacity: 253lb





TRENT

Designed for Your Best Workday

Elevate your work experience with the Trent chair. With its modern design and ergonomic features, this chair provides ultimate support and style, perfect for long hours and focused productivity. The Trent isn't just a chair – it's your workspace companion.





Executive GDDG600 OD: 25 ¹³/22" OW: 30 ¹⁷/54" OH: 47 ¹⁹/41" SH: 19 ⁵⁹/3-23 ²³/22"



Tech specs:

- Elastic mesh backrest.
- Armrest: Polyurethane and plastic.
- Nylon, 35cm radius base.
- Casters: Polypropylene, 6cm diameter.
- Height adjustable and pivot arms.
- 3-position locking synchro-tilt mechanism.
- Weight capacity: 253lb
- Packaging size: 28 ³⁷/₅₀ x 22 ⁴¹/₉₃ x 20 ¹³/₁₅"
- Chair weight: 38lb
- Chair+packaging weight: 45.4lb





QUO

Brighten Your Workspace with Elegance

The Quo chair combines sleek design with ergonomic support to enhance any office environment. With adjustable armrests and superior lumbar support, this chair offers comfort that boosts productivity, seamlessly blending style and functionality for professionals who appreciate both elegance and ease.





GDOH805QUN / GDOH805QUB OD: 19 ³⁹/3" OW: 25 ⁶²/63" OH: 44 ⁴/84-48 ¹/32" SH: 15 ²⁷/49-19 ¹/53"





Tech specs:

- Black or Gray Mesh backrest.
- Upholstered seat.
- 3D type armrest: Semi-rigid polypropylene with polyurethane pad.
- Seat: Interior made of high-density ribbed virgin polypropylene with a thickness of 2.5mm.
- Cushioning: High-density polyurethane foam rubber (132.27 lb/m³), 50mm thick.
- Weight capacity: 286lb
- Mechanism: Reinforced steel smart synchro articulated type with anti-shock.



MESH

Breathe Easy, Work Better

Meet the Mesh chair by Gebesa – where comfort and airflow come together for a refreshing workday experience. With its breathable mesh back and ergonomic design, the Mesh chair keeps you cool, supported, and ready to tackle your to-do list in style.





Executive GDM600 OD: 22 5⁄6″ OW: 26 17/45" OH: 47 44/69"



Tech specs:

- Armrest: Polypropylene with polyurethane cushioning.
- Frame: Fiberglass-reinforced polypropylene.
- Seat: Plywood shell bonded with radio frequency under high pressure and temperature.
- Cushioning: Polyurethane foam (28kg density, 6cm thickness).
- Base: Nylon reinforced with fiberglass and steel ring.



LOFT

Timeless Comfort, Effortless Style

Discover the Loft chair collection – a blend of sophistication and comfort for any office setting. Available in Executive, Medium-Back, and Guest versions, each Loft chair features clean lines and supportive design to elevate any workspace. Whether at the desk or in the meeting room, the Loft chair offers unmatched style and functionality for today's modern professional.







Tech specs:

- Seat and Backrest: High-pressure molded plywood, 12 mm thick, one piece.
- Seat Cushioning: Polyurethane with a thickness of 2.3" and a density of 52.91 lb/ft³.
- Backrest Cushioning: Polyurethane with a density of 44.09 lb/m³ and a layer of Delcron laminated fabric, 1.45/200 g.
- Weight capacity (Guest): 220lb.
- Weight capacity (Executive and Medium-Back): 253lb.

Available Colors: Grade A Vinyl





HALI

Elegance for the Modern Office

Introducing the Hali chair by Gebesa – designed to bring both comfort and style to your workspace. With its supportive back, sleek design, and adjustable features, the Hali chair ensures you stay comfortable and focused, making it the ideal choice for any professional setting.





Medium-Back GDDH500TZ00 OD: 23 %1" OW: 25 6%3" OH: 38 1%0-41 4%6" SH: 18 ½-22 ½1"



Tech specs:

- Black mesh backrest.
- Upholstered seat.
- Seat: Plywood with a thickness of .5"
- Weight capacity: 253lb
- 3-position locking synchro-tilt mechanism and seat slider.
- Nylon base, 12.7" radius.
- Polypropylene casters, 2.36" in diameter.
- Height adjustable and pivot arms.

Available Colors:





SKY

Your Office Comfort Ally

Our chair features a sturdy mesh backrest with adaptability and breathability. The flexible mesh seats ensure personalized comfort. Adjustable height backrest, arms, reclining tension knob, and synchro mechanism make this chair your ally for office comfort, enhancing productivity and reducing stress.





Medium-Back GDDK500TZ00 OD: 26 ¹⁷/45" OW: 19 ⁵9/3" OH: 37 ²/5-43 ²/10" SH: 17 ⁴%7-21 ²⁰/7"



Tech specs:

- Plastic arms, polyurethane armrests.
- Black fabric seat.
- Mesh backrest.
- Seat: Plywood with a thickness of .5"
- Plastic seat shell.
- Nylon base, 3.2 cm radius.
- 2" polyurethane casters.
- Synchro mechanism.
- Weight capacity: 253lb





DALÍ

Elegance in Every Curve

Experience the Dalí chair by Gebesa – a perfect fusion of ergonomic support and sophisticated design. With its sleek lines and reclining capabilities, the Dalí chair provides the comfort you need to stay inspired and focused throughout your workday.





Executive GDDD600 OD: 18 ³⁵/39" OW: 23 ⁵/42" OH: 35 ⁴/97-38 ⁴/42" SH: 16 ¹³/4-20 ¹⁷/36"



Tech specs:

- Armrest: Nylon + 40% fiberglass.
- Seat shell: Nylon + 40% fiberglass.
- Back frame: Nylon + 40% fiberglass.
- Base: Nylon, 32cm radius.
- Casters: Polyurethane, 6cm in diameter.
- Fixed arms.
- Center-tilt mechanism.
- Weight capacity: 253lb.

Available Colors:





VERA

Versatile Comfort, Sleek Design

The Vera chair is the perfect addition to any workspace, combining sleek design with ergonomic support. Available in versatile Medium-Back and Guest versions, it offers breathable comfort and style, making it ideal for both focused tasks and creating an inviting atmosphere for guests.





Medium-Back GDOH111DON / GDOH111DOG OD: 18 ½" OW: 18 35%9" OH: 38 7%0-42 1%" SH: 14 %2-17 21/23"





Tech specs:

- Gray or Black mesh backrest.
- Upholstered seat.
- Folding armrest: Semi-rigid polypropylene with polyurethane pad.
- Seat: Preformed plywood composed of various sheets with a thickness of 14mm.
- Cushioning: Laminated foam rubber, 60mm thick and 66.13 lb/m³ density.
- Weight capacity: 198lb
- Back with lumbar support.



KIBO

Bold Elegance for Every Workspace

The Kibo chair combines ergonomic support with a sleek design, offering a versatile seating solution that enhances both style and comfort. Perfect for any modern workspace, Kibo adapts effortlessly, providing a blend of sophistication and daylong comfort.





Medium-Back GDOH84MOG / GDOH84MON OD: 24" OW: 24" OH: 35-38" SH: 14 1730-18 16"



Tech specs:

- Gray or Black mesh backrest.
- Upholstered seat.
- Seat: Preformed plywood composed of various sheets with a thickness of 14mm.
- Cushioning: Injected polyurethane foam, 50mm thick with a density of 132.27lb/m³.
- Weight capacity: 220lb
- Knee-tilt mechanism. Reclining with tension regulator and locking lever at different heights.
- Gray polyamide 5-star base.



INDI

Adaptable Elegance, Everyday Comfort

The Indi chair by Gebesa – a perfect blend of adaptability and support. Available in both Medium-Back and Guest versions, the Indi chair features breathable mesh and ergonomic design, making it an excellent choice for creating comfortable and stylish office environments.





Medium-Back GD1500 OD: 24 ⁵³/66" OW: 24 ¹/64" OH: 37-41 ⁴¹/56" SH: 21 ²⁰/77-23 ⁵¹/62" Guest GDI200 OD: 24 5%4" OW: 24 %4" OH: 37 %4"



Tech specs:

- Black mesh backrest.
- Upholstered seat.
- Seat: Molded plywood, 12mm thick.
- Weight capacity: 253.5lb
- High-density cushioning, molded polyurethane, 6cm thick.
- Fixed T-shaped arms. Made of injected polypropylene.





SPIDER

Dynamic Design, Lasting Comfort

The Spider chair by Gebesa brings modern flair to your workspace. Its breathable mesh back, ergonomic features, and bold design combine style and comfort for productive workdays. With exceptional lumbar support and customizable adjustments, the Spider chair ensures airflow and long-lasting reliability, enhancing both comfort and productivity.





Medium-Back GDR500 OD: 24 ⁵³%6" OW: 24 ¼4" OH: 37-41 ⁴⅓6"



Tech specs:

- Black mesh backrest.
- Seat: Double layer of polyester mesh.
- Fixed polypropylene arms.
- Weight capacity: 222lb.
- Weight activated mechanism.
- Foam cushioning, density of 8.81lb/m³.
- Casters and base: Nylon.

Available Colors:



ENEAS

Elegance Meets Functionality

The Eneas chair by Gebesa offers a refined blend of comfort and style for every office need. Available in both Task and Guest versions, Eneas features a sleek design, ergonomic support, and versatile functionality, making it the perfect choice for productive workdays and welcoming spaces alike.

OW: 25 63/64"

OH: 35 53/64'

SH: 16 5%4″





GDOH144 OD: 17 ²⁷64" OW: 25 ⁶³64" OH: 35 7/6" SH: 15 ¹⁵/16-19 7%"



Tech specs:

- Upholstery: Speckled polyester in light blue or light gray.
- Cast aluminum base and fixed arms.
- Seat: Preformed plywood sheets with a thickness of 12 mm.
- Laminated foam rubber cushioning, 25mm thick, density of 59.52 lb/ft³.
- Weight capacity: 352lb.
- Ribbed cast aluminum with a control lever and pneumatic piston locking mechanism.

Available Colors:





ARROW

Aim for Comfort, Hit Productivity

The Arrow chair by Gebesa combines ergonomic support with a timeless design to keep you moving comfortably throughout the day. Its breathable mesh back, adjustable features, and sleek lines make it the ideal companion for a productive workspace.





Task GDDW302TZ00 OD: 22 ¾4" OW: 24 ¼4" OH: 34 ¾4" SH: 17 ⅔32"



Tech specs:

- Black mesh backrest.
- Upholstered seat.
- Fixed polypropylene arms.
- Weight capacity: 253lb.
- 2" nylon casters.
- Tilt mechanism with lock.
- Nylon base.

Available Colors:





SYRIS

Support That Adapts to You

The Syris chair by Gebesa is designed to promote a healthy posture and reduce fatigue. With its ergonomic features, breathable mesh back, and sleek design, the Syris chair provides personalized comfort that keeps you productive and comfortable all day long.





Task GDDS302TZ OD: 22 ¾4" OW: 24 ⅙4" OH: 34 ੴ44"



Tech specs:

- Black mesh backrest.
- Upholstered seat.
- Fixed polypropylene arms.
- Weight capacity: 253lb.
- 2" nylon casters.
- Tilt mechanism with lock.
- Nylon base.

Available Colors:



XIRIUS

Bold Design, Unmatched Comfort

The Xirius chair by Gebesa offers a striking design combined with ergonomic comfort. With its stylish lines, and supportive structure, Xirius ensures a productive and comfortable workspace, perfect for both individual tasks and collaborative settings.







Tech specs:

- Upholstered seat and backrest.
- Round steel tube structure, 1¼" caliber, gauge 18. With supports for mounting ¾" caliber, gauge 18 plywood.
- Seat and Backrest: High-pressure molded plywood, 1.2 cm thick.
- Laminated polyurethane cushioning with a density of 52.91 lb/ft³, 1.9" thick.
- Polypropylene glides on all four legs.
- Weight capacity: 249lb.
- Armrest: Fixed, part of the structure.

Available Colors: upholstery



Available Colors: structure







Gebesg Creating amazing spaces

FABRIZIA

Look and feel good in our Fabrizia chair

Its rigid base is available in different designs in contrast with its body composed of 100% washable upholstery finishes, and elevates the aesthetics of any space with its refined silhouette. Its range of available colors offers combinable solutions.

Choose the version that best suits the style of your area.







Tech specs:

- Fully upholstered.
- Seat and Backrest: Plywood made up of multiple layers, 12mm thick.
- Cushioning: Injected polyurethane foam rubber, 30mm thick, with a density of 132.27lb/m³.
- Black polypropylene glides.
- Weight capacity: 264lb.

Available Fabrics:





FABRIZIA STOOL

Look and feel good in our Fabrizia chair

Discover all the aesthetic and practical benefits of the high version of the Fabrizia chair, with upholstery in 6 colors available, it is an integral, modern and daring solution, which will be responsible for being the focal point of your spaces.







Tech specs:

- Fully upholstered.
- Seat and Backrest: Plywood made up of multiple layers, 12mm thick.
- Cushioning: Injected polyurethane foam rubber, 30mm thick, with a density of 132.27lb/m³.
- Black polypropylene glides.
- Weight capacity: 264lb.
- Base: Round tubular steel, 5/8" diameter, 16 gauge.
- Footrest: Round tubular steel profile, 3/8" diameter.

Available Fabrics:

Yellow	Orange	Blue	Gray	Purple	Green



MAGNOLIA

Expand the concept of comfort

Turn your space into a place where elegance predominates, with the ability to work alone or combined; it is highly adaptable to different layout styles. Ideal for equipping a lounge area, waiting room, or multipurpose room. Its ergonomic design and manufacturing materials allow it to be used both indoors and outdoors. With imitation rattan finishes and a seat and backrest upholstered, it offers comfort, sophistication, and solid structure.

OW: 78 11/32"

SH: 17 23/32"



OW: 32 11/16"

OH: 29 17/32"

SH: 17 ²³/32"




OW: 55 33/64"

SH: 17 23/32"

Tech specs:

- Seat and Backrest: Upholstered.
- Base and arms: Rattan imitation.
- Backrest cushioning: Padded with laminated foam rubber, 70mm thick and with a density of 59.52lb/ft³.
- Seat cushioning: Padded with laminated foam rubber, 100mm thick and with a density of 59.52lb/ft³.
- Structure: Polypropylene copolymer.
- Arm chair weight capacity: 396lb
- Loveseat weight capacity: 617lb
- Sofa weight capacity: 771lb

Available Cushion Colors:



Colors for imitation rattan base:



MAGNOLIA OTTOMAN

Expand the concept of comfort

Turn your space into a place where elegance predominates, with the ability to work alone or combined; it is highly adaptable to different layout styles. Ideal for equipping a lounge area, waiting room, or multipurpose room. Its ergonomic design and manufacturing materials allow it to be used both indoors and outdoors.








Tech specs:

- Cushion: Upholstered.
- Base: Rattan imitation.
- Cushioning: Padded with laminated foam rubber, 100mm thick and with a density of 59.52lb/ft³.
- Structure: Polypropylene copolymer.
- Weight capacity: 396lb.
- UV and saline environment resistant.

Available Cushion Colors:



Colors for imitation rattan base:



LUMA

Classic design with minimalist details

Applicable in various environments, from a coworking space to a private office. With a classic design featuring minimalist details, it adapts to different users and tasks. Comfort and flexibility are its main characteristics. Additionally, its appearance is customizable thanks to a variety of colors.





Multipurpose GDL200 OD: 25 ¹³⁄64" OW: 30 ⁴⁵⁄64" OH: 31 ¹⁄2" SH: 17 ²³⁄32"



Tech specs:

- Fully upholstered. Chrome-plated base.
- Seat and Backrest: High-pressure molded plywood, 12mm thick.
- Seat cushioning: Laminated polyurethane, 7cm thick, with a density of 52.91lb/ft³.
- Backrest cushioning: Laminated polyurethane, 3cm thick, with a density of 20kg/m³.
- Mechanism: High-strength cold-rolled black steel, 2.5mm.
- Weight capacity: 220lb.

Available Fabrics:


Aqua	Capuccino	Fuchsia	Gray	Lead	Mango
Mist	Orange I	Plumbago	Red	Shedron	Grape



DISCOVERY

Balance between aesthetic furniture and functionality

The furniture of the waiting rooms is an important aspect in an organization, because it is one of the most frequented by customers or visitors, and is usually the first impression for everyone who enters the company.

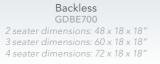




Backrest GDBE720 2 seater dimensions: 48 × 21 × 32" 3 seater dimensions: 60 × 21 × 32" 4 seater dimensions: 72 × 21 × 32"



Tufted backrest GDBE730 2 seater dimensions: 48 x 21 x 32" 3 seater dimensions: 60 x 21 x 32" 4 seater dimensions: 72 x 21 x 32"





Tech specs:

- Structure: Gray powder coating.
- Seat and Backrest: Vinyl.
- Seat: Plywood 19 mm.
- Backrest: MDF 3 mm.
- Backrest structure: Steel profile 3/4 x 1-3/4" 18 gauge.
- Legs: Steel profile 1-1/2 x 1-1/2" 18 gauge.
- 2 and 3 seater weight capacity: 599 lb.
- 4 seater weight capacity: 998 lb

Available Vinyl Colors:





REWIND

Versatile Seating, Contemporary Design

The Rewind chair by Gebesa offers versatility and comfort for any setting. Available in both standard and stool versions, the Rewind chair features a sleek design, durable materials, and ergonomic support, making it a perfect fit for offices, counters, or collaborative spaces.



OW: 19 ¹⁹/₆₄" OH: 44 ⁷/₈" SH: 30 ⁴⁵/₆₄"



RE-570			
OD: 23 15/64″			
OW: 19 1%4″			
OH: 33 5⁄64″			
SH: 18 1⁄2″			

Available Colors: Plastic



Available Fabrics: Couture Series



Available Fabrics: Intuition Series



Available Fabrics: Jane Series



Green

Available Fabrics: Terra Series





Tech specs:

- Colored polypropylene seat & backrest.
- Round tubular steel base with 4 legs, 16 gauge.
- Reticulated backrest to allow air flow.
- Weight capacity: 264lb.
- Optional accessories: Casters, Fixed arms and/or seat upholstery.



Highly adaptable to the diversity of people and spaces

The Gebesa Ika collection, is made especially for the areas of nesting and training with ergonomic design, they will help you when making conferences and activities related to the staff of your company or office.





Ika Chair GDY230 OD: 22 7/6" OW: 22 7/6" OH: 33 1/6" SH: 18 1/9"



Tech specs:

- Mesh fabric seat.
- Nylon backrest.
- Seat: Molded plywood, 12mm thick, with an injected polypropylene cover.
- Fixed Polypropylene arms.
- Base: 1" 16 gauge tube.
- Casters (optional): Nylon 60mm.
- Black polypropylene glides.
- Folding seat, for horizontal stacking.
- Weight capacity: 253lb.

Available Colors:



Upholstery Backrest and Structure

Red and Green Black and Black Gray and Gray Gray



72

ALISSA

A Touch of Elegance for Every Space

The Alissa chair by Gebesa blends modern aesthetics with lasting comfort. Its sleek curves and versatile design make it perfect for lounge areas, waiting rooms, or private offices, adding a stylish touch wherever you need it.





GDOH91AL OD: 22 7/6" OW: 21 ²/32" OH: 31 ¹/2" SH: 16 ¹³/14"



Tech specs:

- Backrest, seat and legs: One-piece highstrength and durable polypropylene for outdoor use, resistant to ultraviolet (UV) rays and saline environments.
- Glides: High-density homopolymer polypropylene.
- Weight capacity: 286lb.

Available Colors:







Gebesg Creating amazing spaces

SETI

Boost the creativity and energy of users

Seti is ideal for receptions, waiting rooms, or open areas. If you are looking for something practical, modern design that adapts to different spaces, you should know the comfort and flexibility of Gebesa Seti.

During long days in the office, it is necessary not only for extra comfort but an element of resistant seating that adapts to the needs and functions of the users.



Tech specs:

- Armrest: 1" solid beech wood.
- Seat: 19 mm pine plywood.
- Legs: Steel profile 1x11/2" 18 gauge.
- Structure: Tubular section ¾" 18 gauge.
- Weight capacity per seat: 253 lb.
- Cushioning: Foam rubber.

Available colors:





Powder coating Structure









Wide guest/reception chair GDSE203 Guest/reception chair 2-Seat reception chair 3-Seat reception chair 4-Seat reception chair Bench GDSE202P1 GDSE202P2 GDSE202P3 GDSE202P4 OD: 24″ OD: 24″ OD: 24″ OD: 24″ OD: 24″ OD: 18" OW: 87″ OW: 26″ OW: 62″ SH: 18" SH: 18" SH: 18" SH: 18" SH: 18" SH: 18"

MATCH

Make the most of all the area

Our Match Collection adapts perfectly to large spaces, allowing you to make the most of all the area. Use it also to divide zones within a collaborative office. Its modern design brings an avant-garde touch to your restroom or reception. It achieves the perfect space with customization options in its upholstery, metallic base, and concave and straight shapes.







Tech specs:

- Seat and Backrest: Upholstered.
- Structure: Textured aluminum powder coating. 1" steel profile 18 gauge.
- Base: 1" steel profile 16 gauge.
- Seat and Backrest: 1" pine wood with 19 mm pine plywood.
- Cushioning: 1" foam rubber with a density of 52.91 lb/ft³.
- Seat thickness: 6"

Available Fabrics:

Aqua	Capuccino	Fuchsia	Gray	Lead	Mango
Mist	Orange	Plumbago	Red	Shedron	Grape



OTTOMAN

Create healthy work environments

Rest times are important in terms of encouraging creativity. Its shape is practical and ideal for lounge rooms, offering comfort, helping to create meeting points, and favoring communication between collaborators.








Tech specs:

- Fabric faces.
- Structure: 1" pine wood with a top layer of 12 mm pine plywood.
- Cushioning: 1" foam rubber with a density of 37.47 lb/m³.
- Weight capacity: 308 lb.
- Four 50 mm casters with brakes.

Available Fabrics:

Aqua	Capuccinc	Fuchsia	Gray	Lead	Mango
Mist	Orange	Plumbago	Red	Shedron	Grape








Gebeso Creating amazing spaces



Stylish, comfortable and modern

The elegant design of the Piero Sofa is made up of a chromed base, and leather touch finishes. Office sofas are spacious and offer elevated comfort that only few pieces of furniture can offer. It is perfect to complement the decoration of a private office, rest area or lounge area.





Armchair (one seater) GDB280P1 OD: 35" OW: 38" OH: 34"



Loveseat (two seater)

GDB280P2

OH: 34"

Sofa (three seater) GDB280P3 OD: 35" OW: 83" OH: 34"



Tech specs:

- Upholstery: Grade A vinyl.
- Structure: Powder coating chrome finish.
- Wood structure: 1" pine wood.
- Arms structure: 1" pine wood and 18 mm thick plywood.
- Metallic structure: 1" tube, 18 gauge.
- Arms cushioning: 1" foam rubber with a density of 37.47 lb.
- Seat cushioning: 4.7" foam rubber with a density of 52.91 lb.
- Backrest cushioning: 3.9" foam rubber with a density of 37.47 lb.
- Weight capacity: 264 lb per seat.

Available Vinyl Colors:

Black	Roigo	Coffee	Gray	luonu



86



Break the routine of the work environment

Sofas are the ideal choice if you are looking for elegant, comfortable and modern furniture at the same time. Visitors and collaborators will find in this element a suitable place to take a break. People who attend offices with places for rest are more productive than those who don't have them.







Sofa (three seater) GDJ280P3

OW: 81″

OH: 29″

Armchair (one seater) GDJ280P1 OD: 31" OW: 34" OH: 29"



Arms cushioning: 1" foam rubber with a density of 37.47 lb.
Seat cushioning: 4.7" foam rubber with a

- density of 52.91 lb.Backrest cushioning: 3.9" foam rubber
- Backrest cushioning: 3.9" foam rubber with a density of 52.91 lb.
- Weight capacity: 264 lb per seat.



Tech specs:

- Upholstery: Grade A fabric and vinyl.
- Metal front legs.
- Polypropylene back legs.
- Wood structure: 1" pine wood.
- Arms structure: 1" pine wood and 18 mm thick plywood.

Available colors:





Fabrics



Projecting the image of your company

The Prisma Sofa will encourage a more personal and relaxed atmosphere between people, customers and visitors, use it as a rest furniture and create spaces that convey the executive and human side of your organization. Choose the color that best reflects the personality of your company.







Armchair (one seater) GDP280P1 OD: 31" OW: 38" OH: 32"



Sofa (three seater) GDP280P3 OD: 31" OW: 85" OH: 32"



Tech specs:

- Upholstery: Grade A fabric and vinyl.
- Metal legs.
- Wood structure: 1" pine wood.
- Arms structure: 1" pine wood and 18 mm thick plywood.
- Arms cushioning: 1" foam rubber with a density of 37.47 lb.
- Seat cushioning: 4.7" foam rubber with a density of 52.91 lb.
- Backrest cushioning: 3.9" foam rubber with a density of 52.91 lb.
- Weight capacity: 264 lb per seat.

Available colors:

Black Wine



Fabrics

COMFORT SOFA

Optimize your space

The width of 24" for each user guarantees maximum comfort. The densities in its internal materials give this sofa resistance. With an elegant and minimalist design in fabric or leather touch finishes, it brings movement and uniqueness to your spaces, know its customization capacity with the full range of colors available.





Armchair (one seater) GDC280P1 OD: 31" OW: 34" OH: 34"



Loveseat (two seater)

GDC280P2

OH: 34"

Sofa (three seater) GDC280P3 OD: 31" OW: 81" OH: 34"



Tech specs:

- Upholstery: Grade A fabric and vinyl.
- Plastic legs.
- Wood structure: 1" pine wood.
- Arms structure: 1" pine wood and 18 mm thick plywood.
- Arms cushioning: 1" foam rubber with a density of 37.47 lb.
- Seat and backrest cushioning: 4.7" foam rubber with a density of 44.09 lb.
- Weight capacity: 264 lb per seat.

Available colors:

Black Wine



Fabrics

